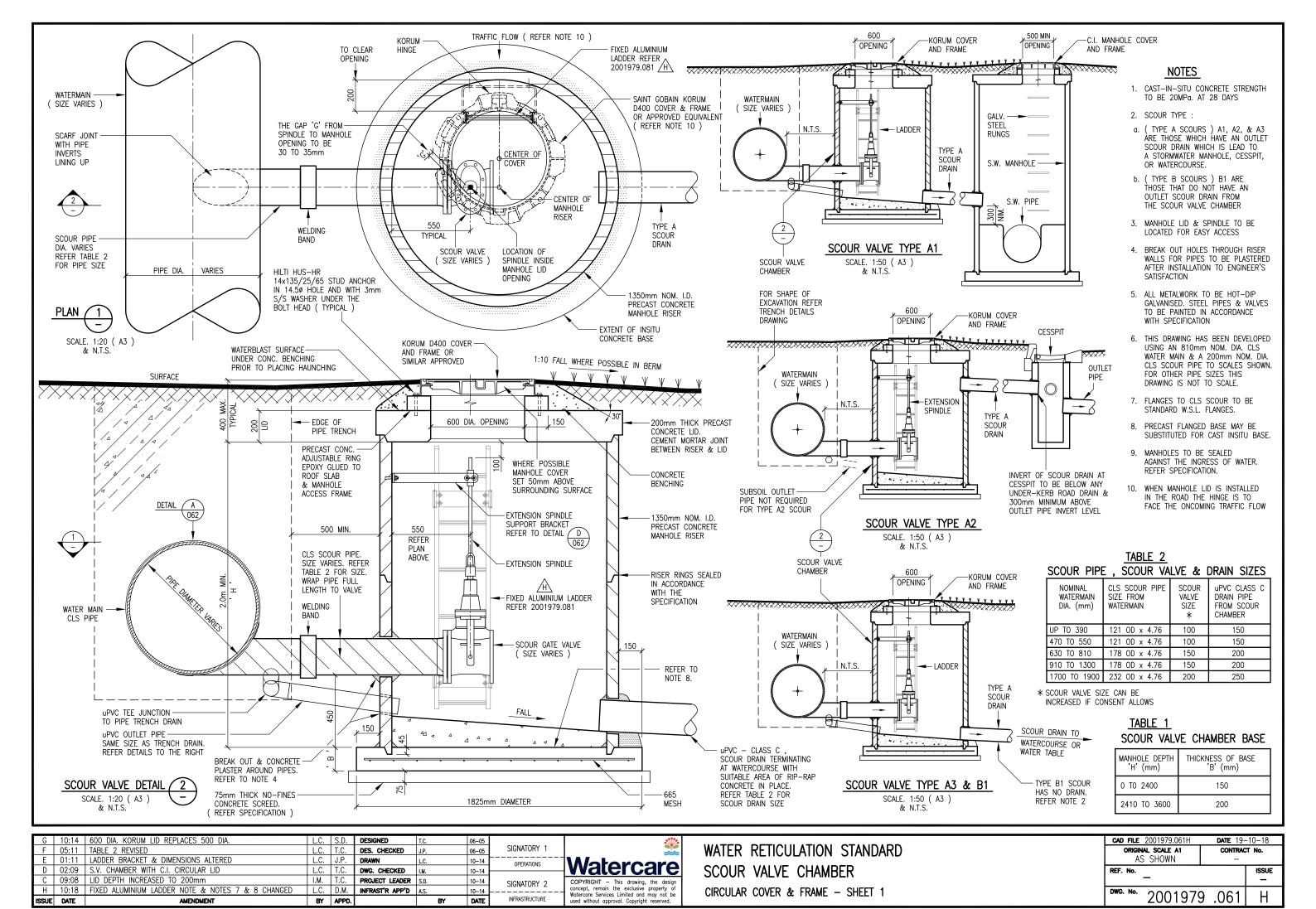
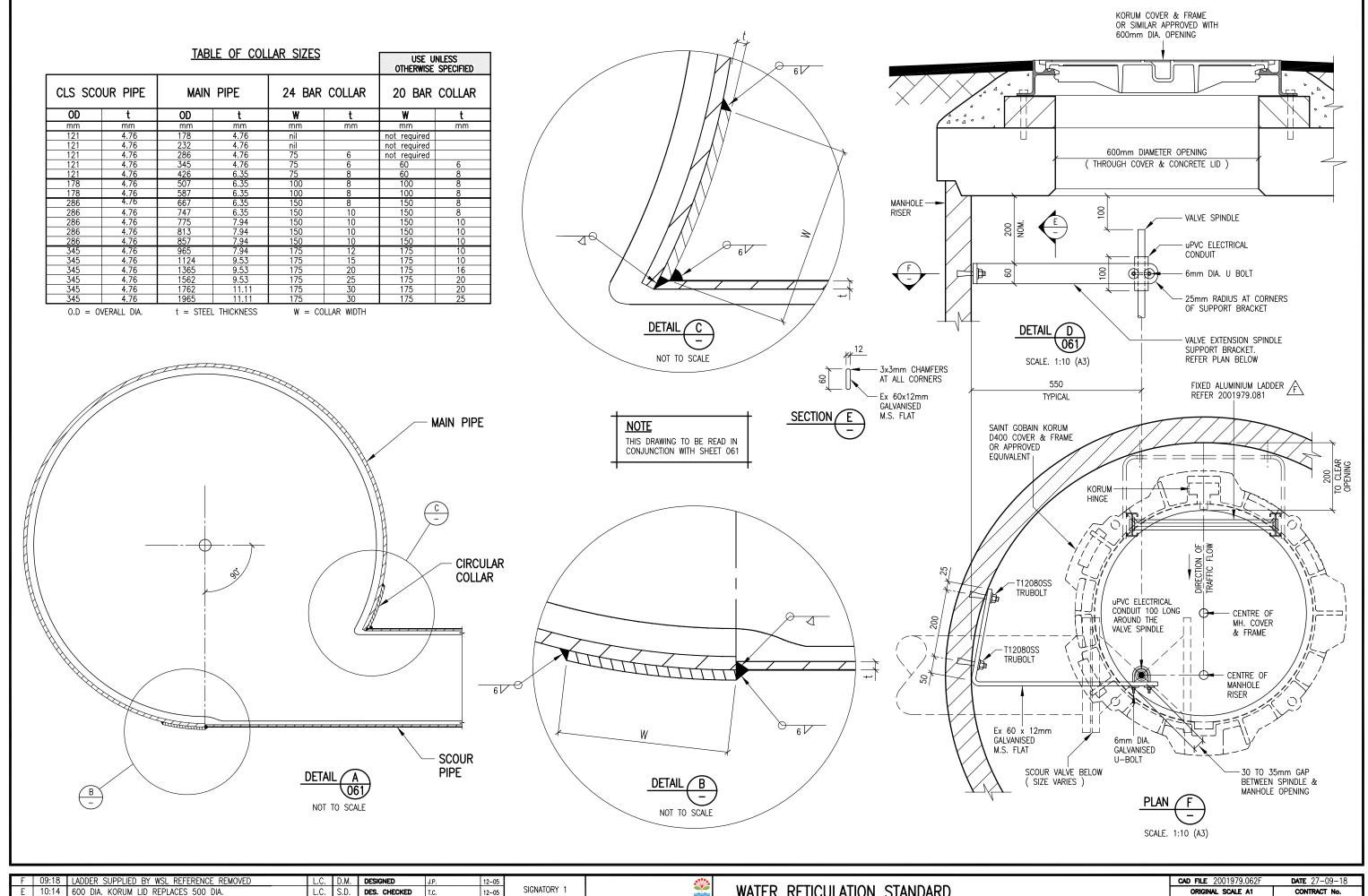
Drawing Index

| Name | Doc.No | Document Description |
|------------------|-------------|---------------------------------------------------------------------------------------------------------------------------------------------------------------------------------------------------------------------------|
| 2001979.061H.pdf | 2001979.061 | WATER RETICULATION STANDARD SCOUR VALVE CHAMBER WITH CIRCULAR COVER AND FRAME SHEET NO1 OF 2 |
| 2001979.062F.pdf | 2001979.062 | WATER RETICULATION STANDARD SCOUR VALVE CHAMBER WITH CIRCULAR COVER AND SCOUR PIPE COLLAR DETAILS SHEET NO2 OF 2 |
| 2001979.076.pdf | 2001979.076 | WATER RETICULATION STANDARD VENTILATION LOUVRE BOXES SINGLE AND DOUBLE DUCT SYSTEMS |
| 2001979.086B.pdf | 2001979.086 | WATER RETICULATION STANDARD CHAMBER DESIGN GUIDELINES VALVES AND PIPEWORK CONFIGURATIONS AND DIMENSIONS FOR CONTROL VALVE CHAMBERS |
| 2001979.088.pdf | 2001979.088 | WATER RETICULATION STANDARD MAGNETIC FLOW MARKER PLAQUE DETAIL |
| 2001979.116C.pdf | 2001979.116 | WATER RETICULATION STANDARD AIR VALVE CHAMBER VENTILATION TYPE A FABRICATION DETAILS |
| 2001979.134A.pdf | 2001979.134 | WATER RETICULATION STANDARD LINE VALVE CHAMBER AND PIPEWORK. GENERAL ARRANGEMENT DETAILS |
| 2001979.137B.pdf | 2001979.137 | WATER RETICULATION STANDARD 80MM DIA AIR VALVE CHAMBER FOR PIPES UP TO 630 DIA NB WITH RECTANGULAR GALVANISED STEEL COVER AND FRAME WITH 80MM DIA ISOLATION GATE VALVE OPTION SETOUT DIMENSIONS AND REINFORCEMENT DETAILS |

| 2001979.138B.pdf | 2001979.138 | WATER RETICULATION STANDARD 80MM DIA AIR VALVE CHAMBER FOR PIPES UP TO 630 DIA NB WITH RECTANGULAR GALVANISED STEEL COVER AND FRAME WITH 80MM DIA ISOLATION LUGGED BUTTERFLY VALVE SETOUT DIMENSIONS AND DETAILS |
|--------------------------|-------------|------------------------------------------------------------------------------------------------------------------------------------------------------------------------------------------------------------------|
| 2001979.139B.pdf | 2001979.139 | WATER RETICULATION STANDARD 80MM DIA AIR VALVE CHAMBER FOR PIPES UP TO 630 DIA NB WITH RECTANGULAR GALVANISED STEEL COVER AND FRAME WITH CHAMBER LID DETAILS AND REINFORCEMENT |
| 2001979.143B.pdf | 2001979.143 | WATER RETICULATION STANDARD 150MM AIR VALVE CHAMBER DOUBLE ACCESS FOR PIPES 700MM DIA TO 1070MM DIA DIMENSIONS AND DETAILS |
| 2001979.144B.pdf | 2001979.144 | WATER RETICULATION STANDARD 150MM AIR VALVE CHAMBER DOUBLE ACCESS FOR PIPES 700MM TO 1070MM DIA CHAMBER LID REINFORCEMENT DETAILS |
| <u>2001979.145A.p</u> df | 2001979.145 | WATER RETICULATION STANDARD 80MM AND 150MM AIR VALVE CHAMBER AIR VALVE REDUCER DETAILS |

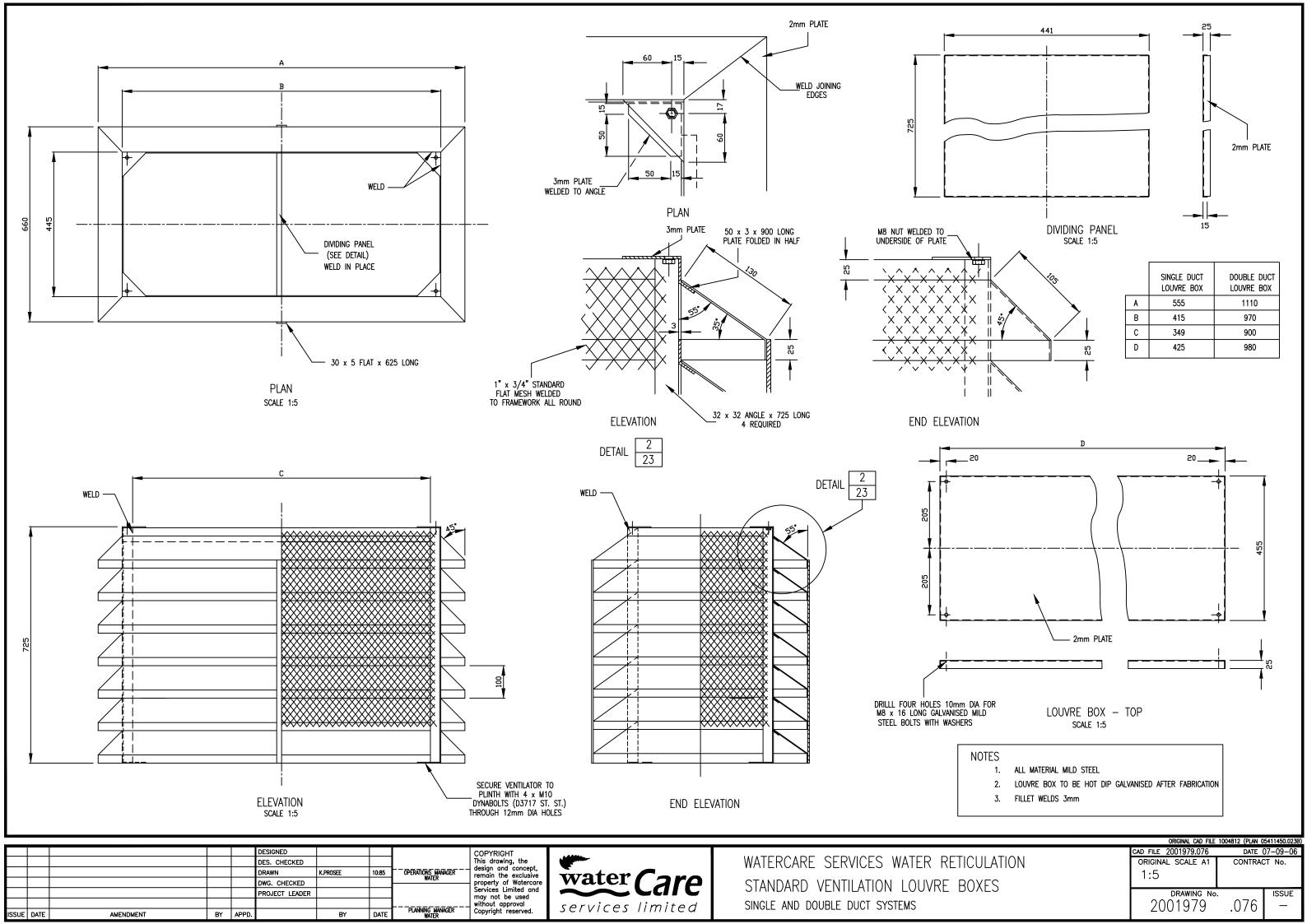


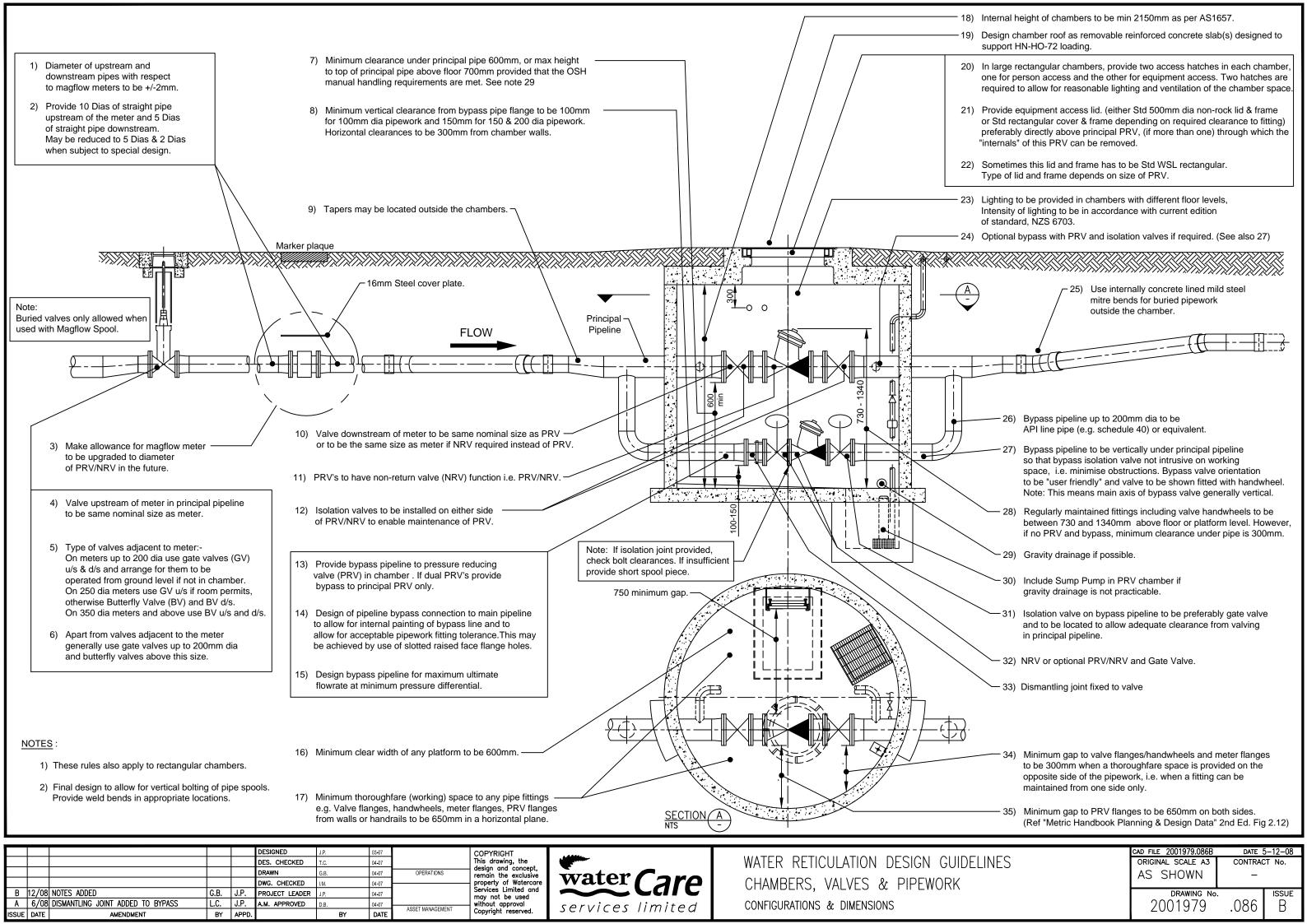


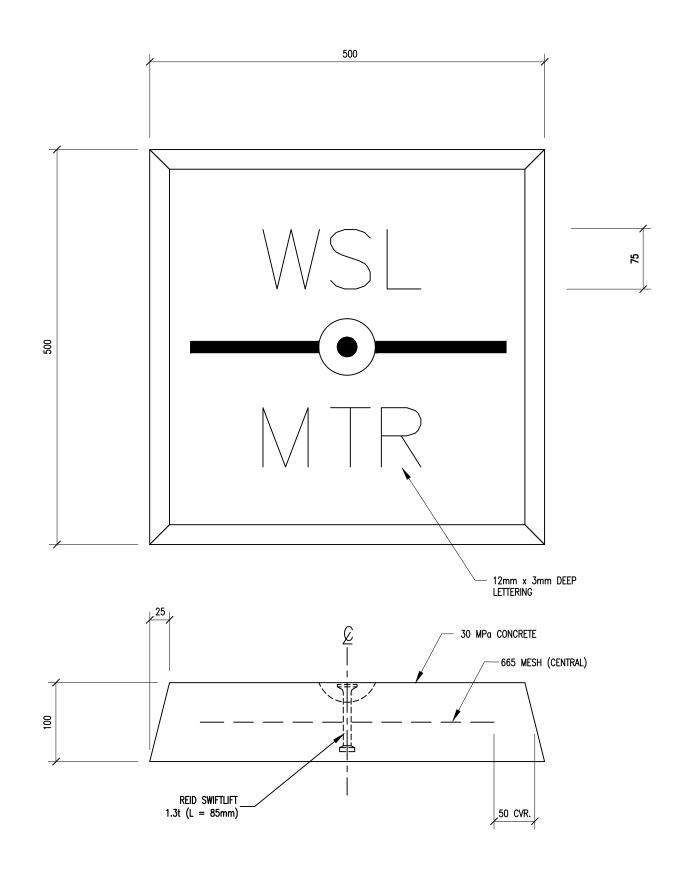
| C B | 01:11 02:09 09:06 02:06 | LADDER & VALVE SPINDLE BRACKET AMENDED S.V. CHAMBER WITH C.I. CIRCULAR LID EXTENSION SPINDLE SUPPORT BRACKET ADDED METAL THICKNESS TABLES AMENDED | L.C. L.C. | J.P. T.C. J.P. J.P. | DRAWN DWG. CHECKED PROJECT LEADER INFRAST'R APP'D | | 10-14 10-14 10-14 | OPERATIONS SIGNATORY 2 | Watercar COPYRIGHT - This drawing, the d concept, remain the exclusive property |
|--------|----------------------------------|---------------------------------------------------------------------------------------------------------------------------------------------------|--------------|------------------------------|---------------------------------------------------|---------|-------------------------|------------------------|------------------------------------------------------------------------------------|
| ISSUE | DATE | METAL ITIURNESS TABLES AMENDED AMENDMENT | BY | APPD. | INFRASTR APP'D | A.S. BY | 10-14 DATE | INFRASTRUCTURE | Watercare Services Limited and may not bused without approval. Copyright reserved. |

WATER RETICULATION STANDARD
SCOUR VALVE CHAMBER
CIRCULAR COVER & FRAME — SHEET 2

| CAD FILE 20019/9.062F | DATE 27-0 | 9-18 |
|-------------------------------|------------------|------------|
| ORIGINAL SCALE A1 AS SHOWN | CONTRACT | No. |
| REF. No | | ISSUE — |
| DWG. No. 2001979 | .062 | F |





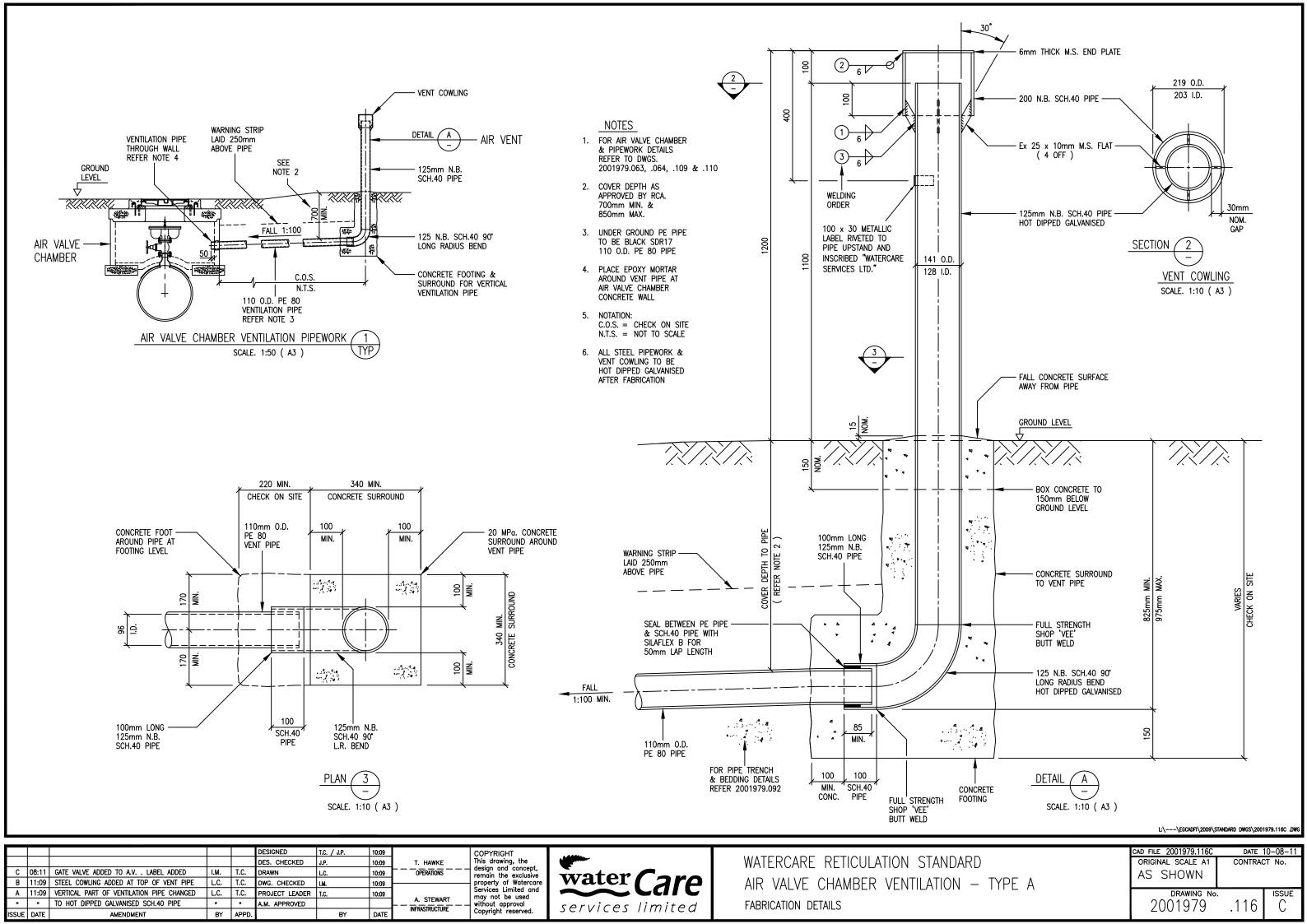


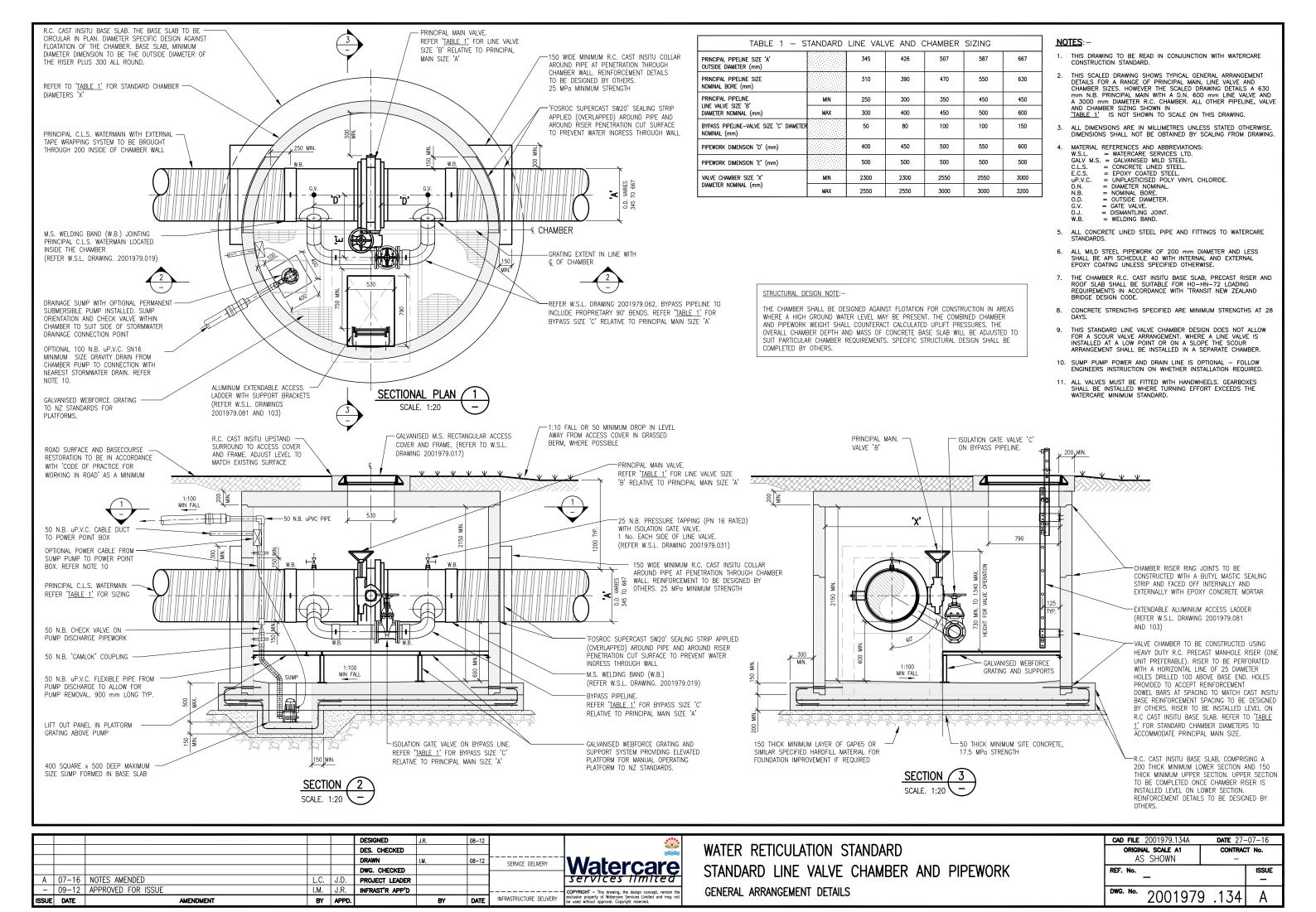
| | | | | | DESIGNED | J.P. | 04/07 | | COP |
|-------|------|-----------|----|-------|----------------|------|-------|------------------|-------------|
| | | | | | DES. CHECKED | | | M. BOURNE | This |
| | | | | | DRAWN | JvH | 04/07 | OPERATIONS - | desi |
| | | | | | DWG. CHECKED | I.M. | 04/07 | | prop |
| | | | | | PROJECT LEADER | J.P. | 04/07 | a. Spittal | Serv may |
| | | | | | A.M. APPROVED | A.S. | 04/07 | | with |
| ISSUE | DATE | AMENDMENT | BY | APPD. | | BY | DATE | ASSET MANAGEMENT | Сору |

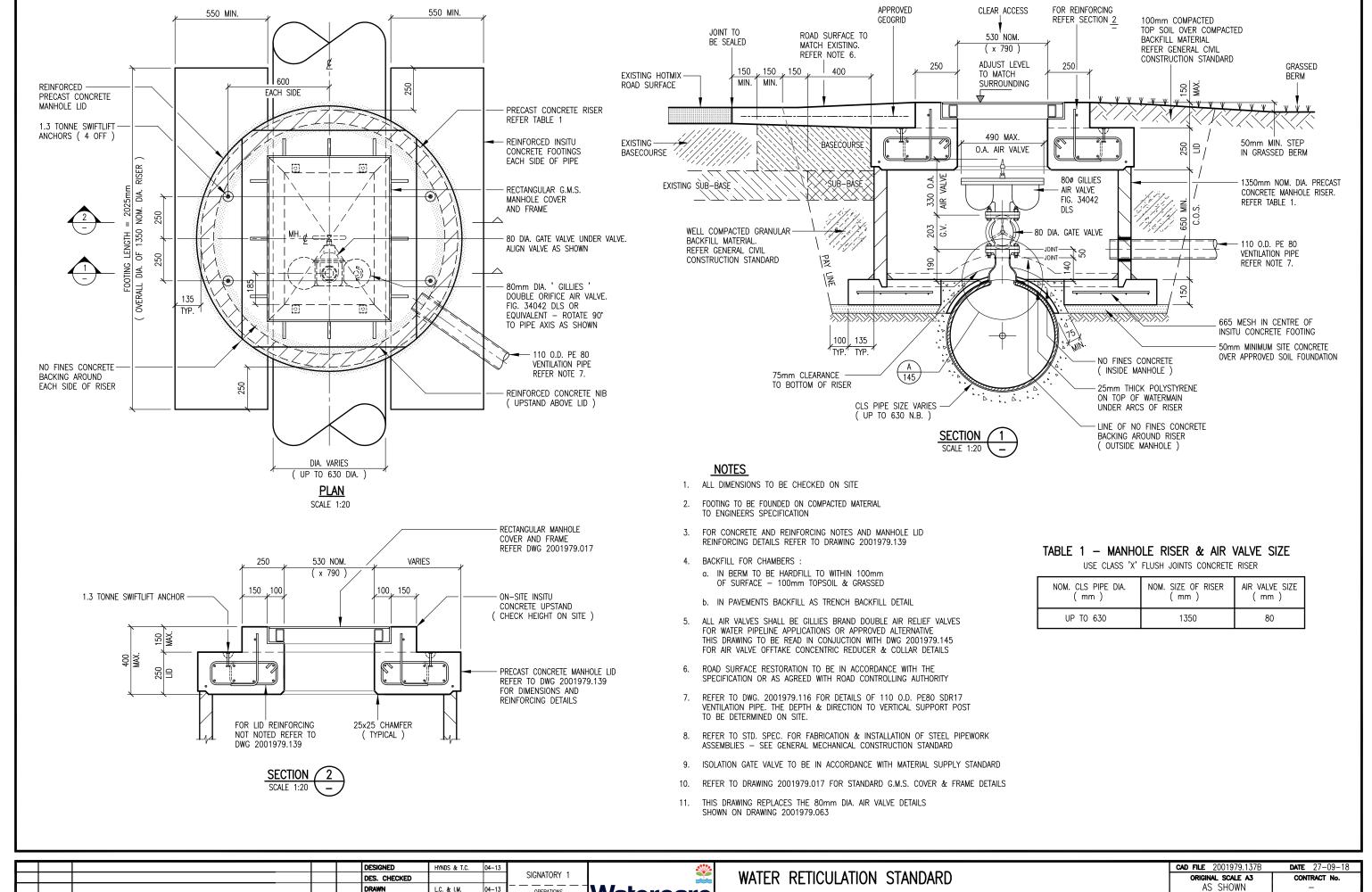


RETICULATION STANDARD MAGFLOW MARKER PLAQUE

| CAD FILE 2001979.088 | DATE | 27/4/2 |
|----------------------|--------|--------|
| ORIGINAL SCALE A3 | CONTRA | CT No. |
| 1 : 5 | | |
| DRAWING No. 2001979 | .088 | ISSUI |





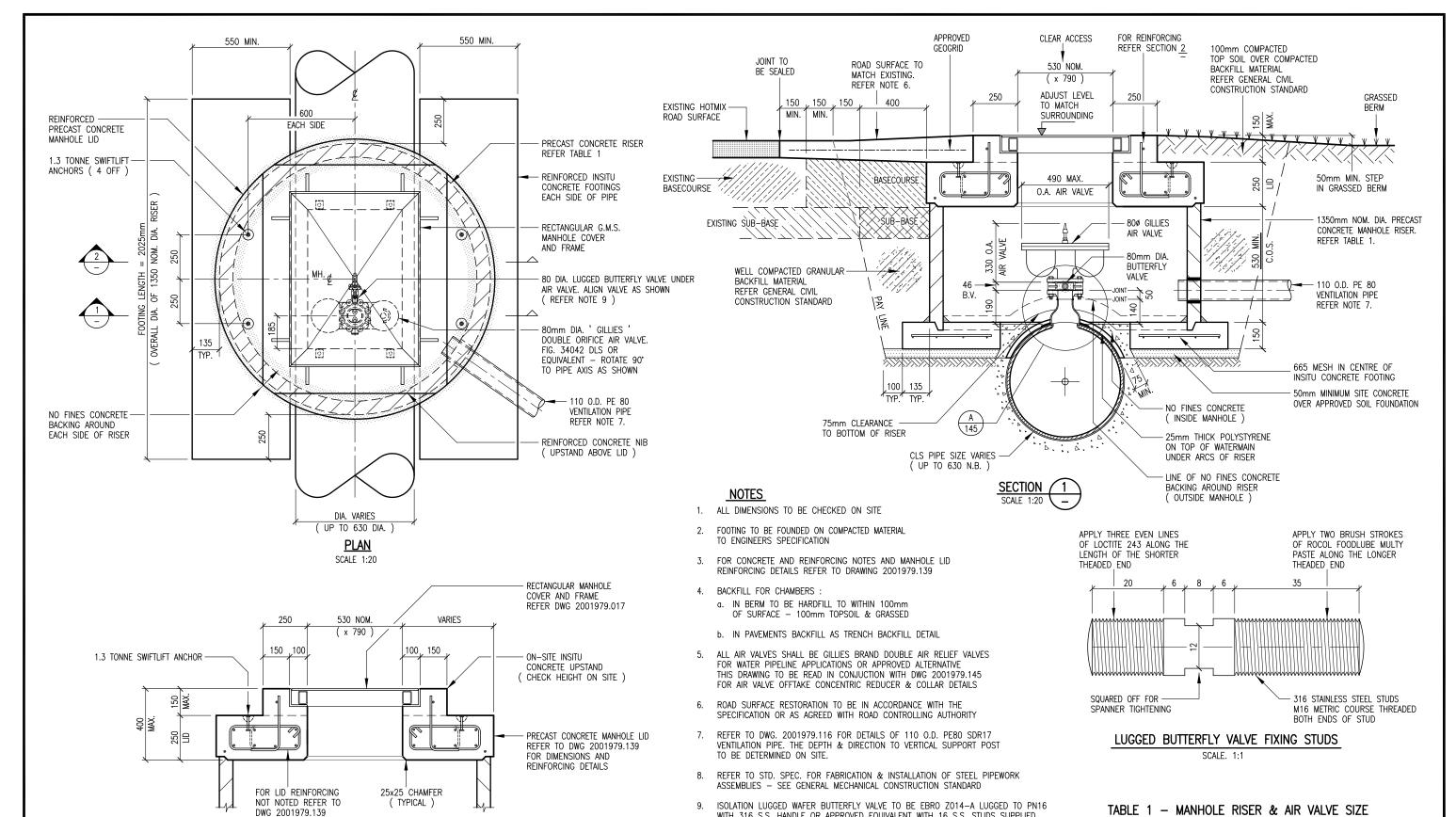


| ISSUE | DATE | AMENDMENT | | BY | APPD. | | | | INFRASTRUCTURE | used without approval. Copyright reserved. |
|-------|-------|---------------------------------------------------|-------|------|-------|-----------------|--------------|-------|----------------|---------------------------------------------------------------------------------------|
| - | 05-13 | PLAN APPROVED FOR ISSUE | | I.M. | T.C. | INFRAST'R APP'D | | | | concept, remain the exclusive property of Watercare Services Limited and may not b |
| Α | 10-14 | GALV. STEEL COVER & FRAME REPLACES SIKA COVER & F | FRAME | L.C. | S.D. | PROJECT LEADER | T.C. | 04-13 | SIGNATORY 2 | COPYRIGHT - This drawing, the design |
| В | 09-18 | MATERIAL SUPPLY REFERENCE REMOVED | | L.C. | D.M. | DWG. CHECKED | | | | Watercare |
| | | | | | | DRAWN | L.C. & I.M. | 04-13 | OPERATIONS | Motorook |
| | | | | | | DES. CHECKED | | | SIGNATORY 1 | |
| | | | | | | DESIGNED | HYNDS & T.C. | 04-13 | | <u> </u> |

WATER RETICULATION STANDARD

80mm DIA. AIR VALVE CHAMBER WITH GALV. STEEL COVER
FOR PIPES UP TO 630 Ø N.B. – GATE VALVE ISOLATION VALVE OPTION

| CAD FILE 2001979.137B | DATE 27-09-18 |
|-------------------------------|----------------------|
| ORIGINAL SCALE A3 AS SHOWN | CONTRACT No. |
| REF No. | ISSUE — |
| DWG No. 2001979 |) .137 B |



REFER TO DRAWING 2001979.017 FOR STANDARD G.M.S. COVER & FRAME DETAILS

TABLE 1 - MANHOLE RISER & AIR VALVE SIZE USE CLASS 'X' FLUSH JOINTS CONCRETE RISER

NOM. CLS PIPE DIA. NOM. ŞIZE OF RISER AIR VALVE SIZE (mm) (mm) (mm) 80 UP TO 630 1350

SIGNATORY 1 DES. CHECKED DRAWN OPERATIONS *Watercare* MATERIAL SUPPLY REFERENCE REMOVED B 109-18 DWG. CHECKED A 10-14 GALV. STEEL COVER & FRAME REPLACES SIKA COVER & FRAME PROJECT LEADER COPYRIGHT — This drawing, the design concept, remain the exclusive property of Watercare Services Limited and may not be used without approval. Copyright reserved. SIGNATORY 2 05-13 PLAN APPROVED FOR ISSU INFRAST'R APP'D INFRASTRUCTURE ISSUE DATE AMENDMENT BY APPD.

SECTION

WATER RETICULATION STANDARD 80mm DIA. AIR VALVE CHAMBER WITH GALV. STEEL COVER FOR PIPES UP TO 630 Ø N.B. - LUGGED BUTTERFLY ISOLATION VALVE OPTION

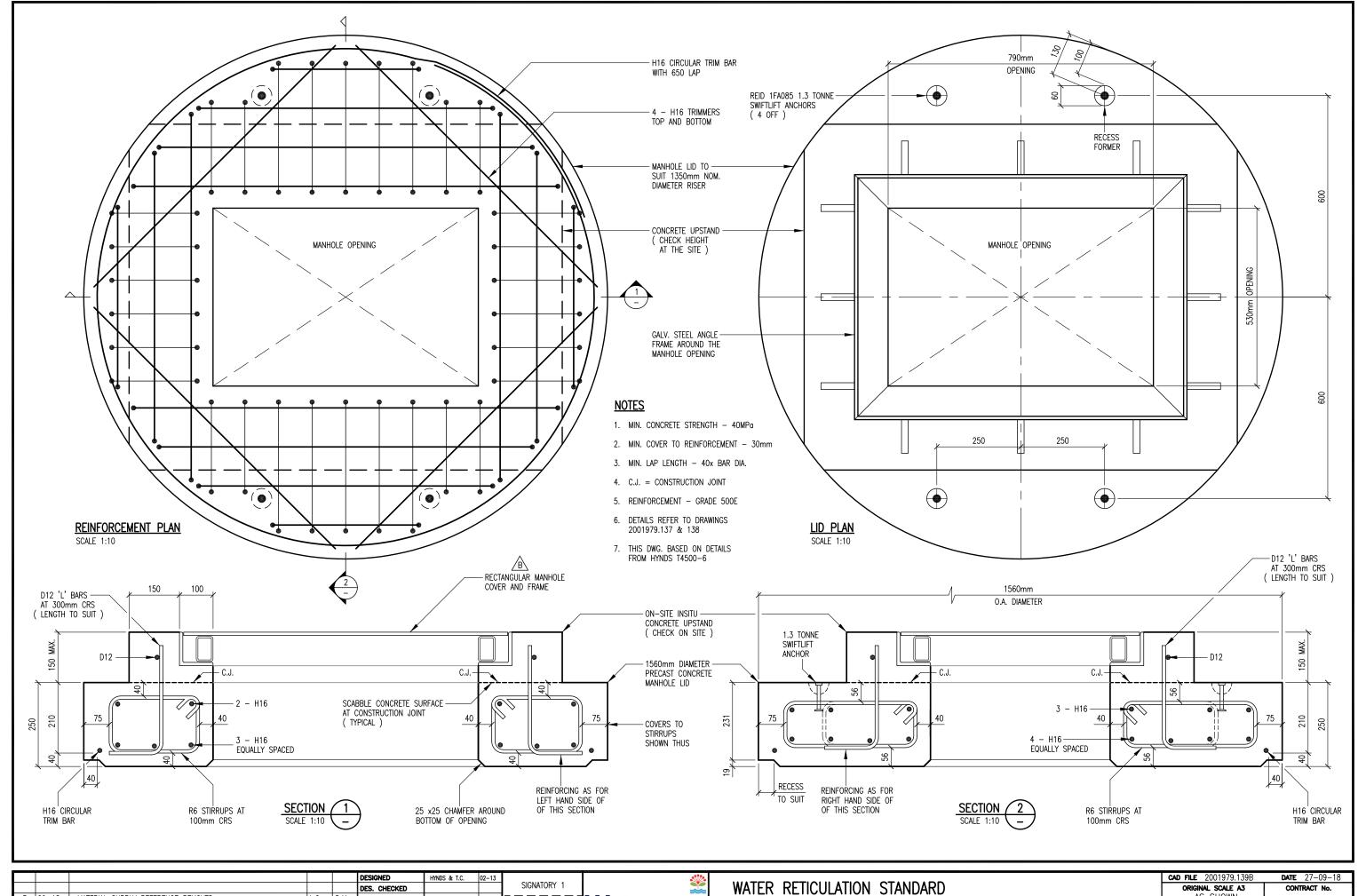
WITH 316 S.S. HANDLE OR APPROVED EQUIVALENT WITH 16 S.S. STUDS SUPPLIED

THIS DRAWING ONLY TO BE USED WHEN REDUCED COVER REQUIRES THAT WORKS

ARE NOT ABLE TO BE CONSTRUCTED TO DRAWING 2001979.137

(TO BE APPROVED BY ENGINEER)

| CAD FILE | 2001979.138B | DATE 27 | -09-18 |
|----------|-------------------------|---------|--------|
| | VAL SCALE A3 S SHOWN | CONTRAC | T No. |
| REF No. | | | ISSUE |
| | - | | |
| DWG No. | 2001979 | .138 | В |

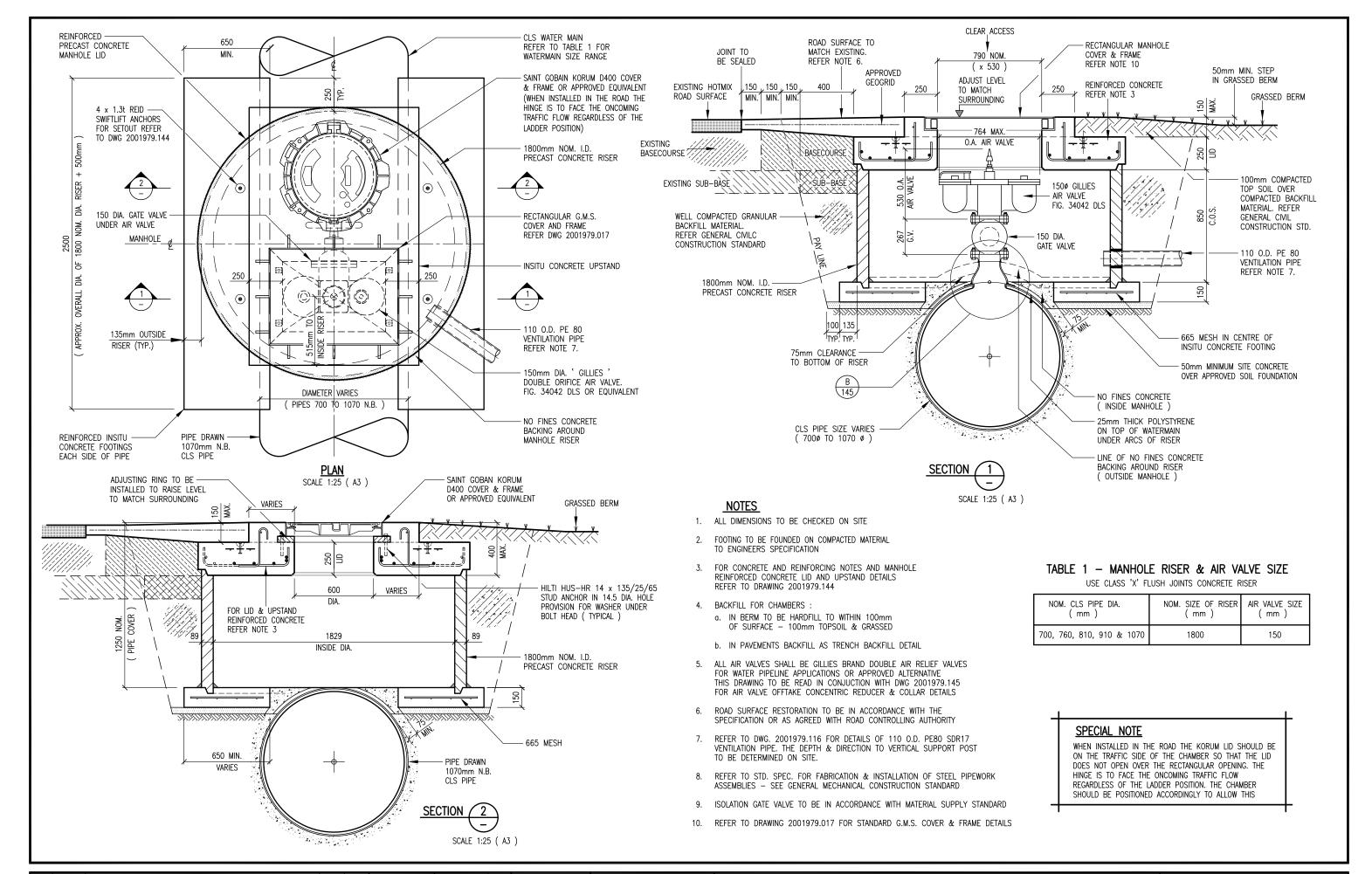


| | | | | | DESIGNED | HYNDS & T.C. | 02-13 | | * |
|-------|-------|-------------------------------------------------------|------|-------|-----------------|--------------|-------|----------------|--------------------------------------------------------------------------------------------------------------------------------|
| | | | | | DES. CHECKED | | | SIGNATORY 1 | |
| В | 09-18 | MATERIAL SUPPLY REFERENCE REMOVED | L.C. | D.M. | DRAWN | L.C. & I.M. | 02-13 | OPERATIONS | |
| Α | 10-14 | GALV. STEEL COVER & FRAME REPLACES SIKA COVER & FRAME | L.C. | S.D. | DWG. CHECKED | | | | Watercare |
| - | 05-13 | PLAN APPROVED FOR ISSUE | I.M. | T.C. | PROJECT LEADER | T.C. | 02-13 | | |
| 1 | 02-13 | PRELIMINARY — FOR ENGINEERS APPROVAL | I.M. | T.C. | INFRAST'R APP'D | | | | COPYRIGHT — This drawing, the design concept, remain the exclusive property of Watercare Services Limited and may not be |
| ISSUE | DATE | AMENDMENT | BY | APPD. | | | | INFRASTRUCTURE | used without approval. Copyright reserved. |

WATER RETICULATION STANDARD

80mm DIA. AIR VALVE CHAMBER WITH GALV. STEEL COVER
FOR PIPES UP TO 630 Ø N.B. — CHAMBER LID DETAILS AND REINFORCEMENT

| CAD FILE 200 | 27-09-18 | | |
|--------------|------------------|-------|---------|
| ORIGINAL : | BCALE A3 HOWN | CONTR | ACT No. |
| REF No. | | | ISSUE — |
| DWG No. 2 | В | | |

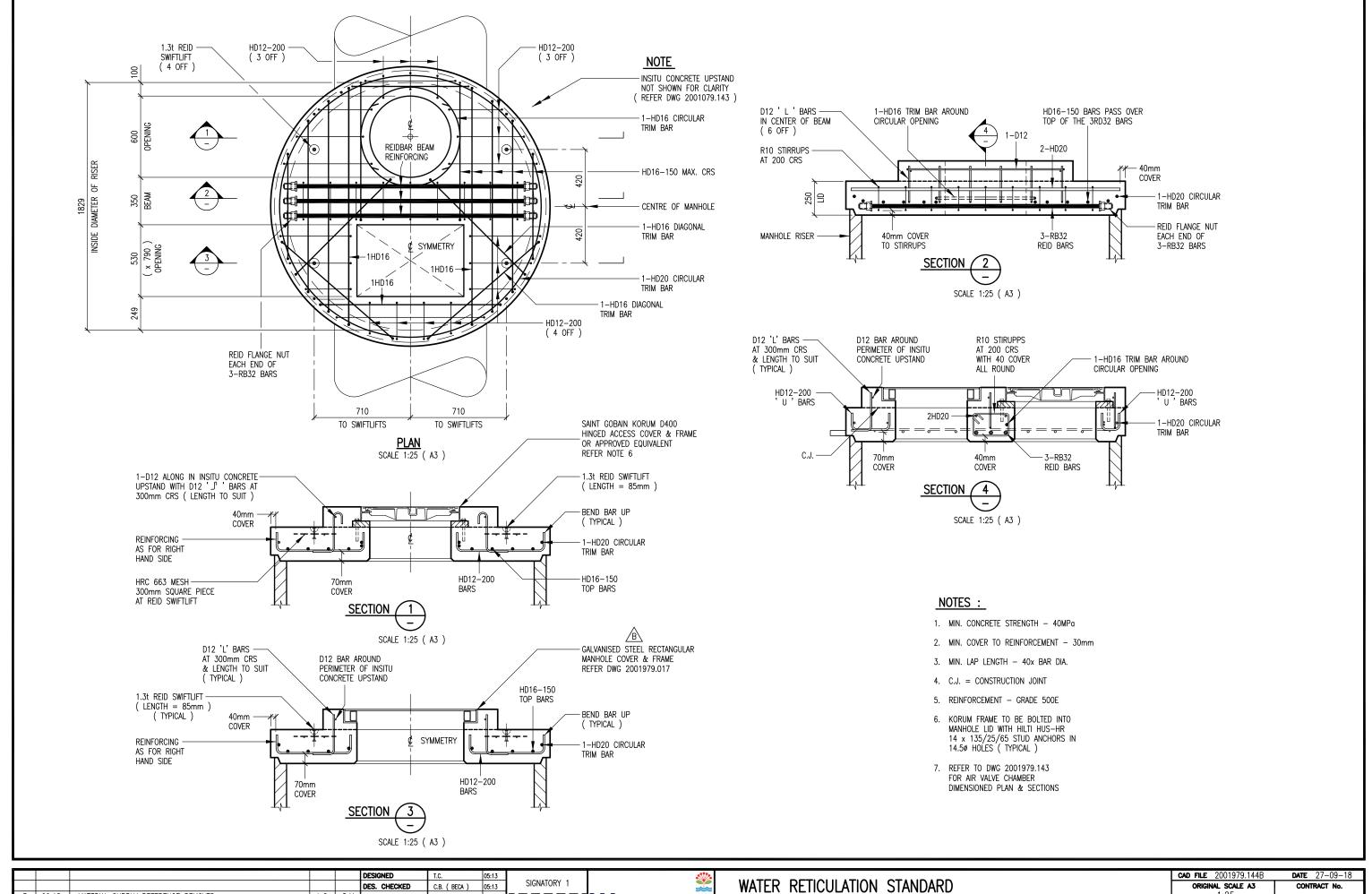


| | | | | | DESIGNED | T.C. | 04:13 | | * |
|-------|-------|-------------------------------------------------------|------|-------|-----------------|------|-------|----------------|----------------------------------------------------------------------------------------|
| | | | | | DES. CHECKED | | | SIGNATORY 1 | |
| В | 09:18 | SPECIFICATION REFERENCES CHANGED | L.C. | D.M. | DRAWN | L.C. | 04:13 | OPERATIONS | Motorooro |
| Α | 11:14 | GALV. STEEL COVER & FRAME REPLACES SIKA COVER & FRAME | L.C. | S.D. | DWG. CHECKED | | | | Watercare |
| _ | 05:13 | APPROVED FOR CONSTRUCTION | I.M. | T.C. | PROJECT LEADER | T.C. | 05:13 | SIGNATORY 2 | COPYRIGHT - This drawing, the design |
| 1 | 04:13 | PRELIMINARY - DRAWN FOR 1070mm N.B. PIPE | L.C. | T.C. | INFRAST'R APP'D | | | | concept, remain the exclusive property of Watercare Services Limited and may not be |
| ISSUE | DATE | AMENDMENT | BY | APPD. | | | | INFRASTRUCTURE | used without approval. Copyright reserved. |

WATER RETICULATION STANDARD

150mm DIA. AIR VALVE CHAMBER — DOUBLE ACCESS
FOR PIPES 700 DIA. TO 1070 DIA. — DIMENSIONS AND DETAILS

| CAD FILE | 2001979.143B | DATE | 27-09-18 | | | |
|------------------------|------------------------|--------------|------------|--|--|--|
| | AL SCALE A3 S SHOWN | CONTRACT No. | | | | |
| REF No. | | | ISSUE — | | | |
| DWG No. 2001979 .143 B | | | | | | |

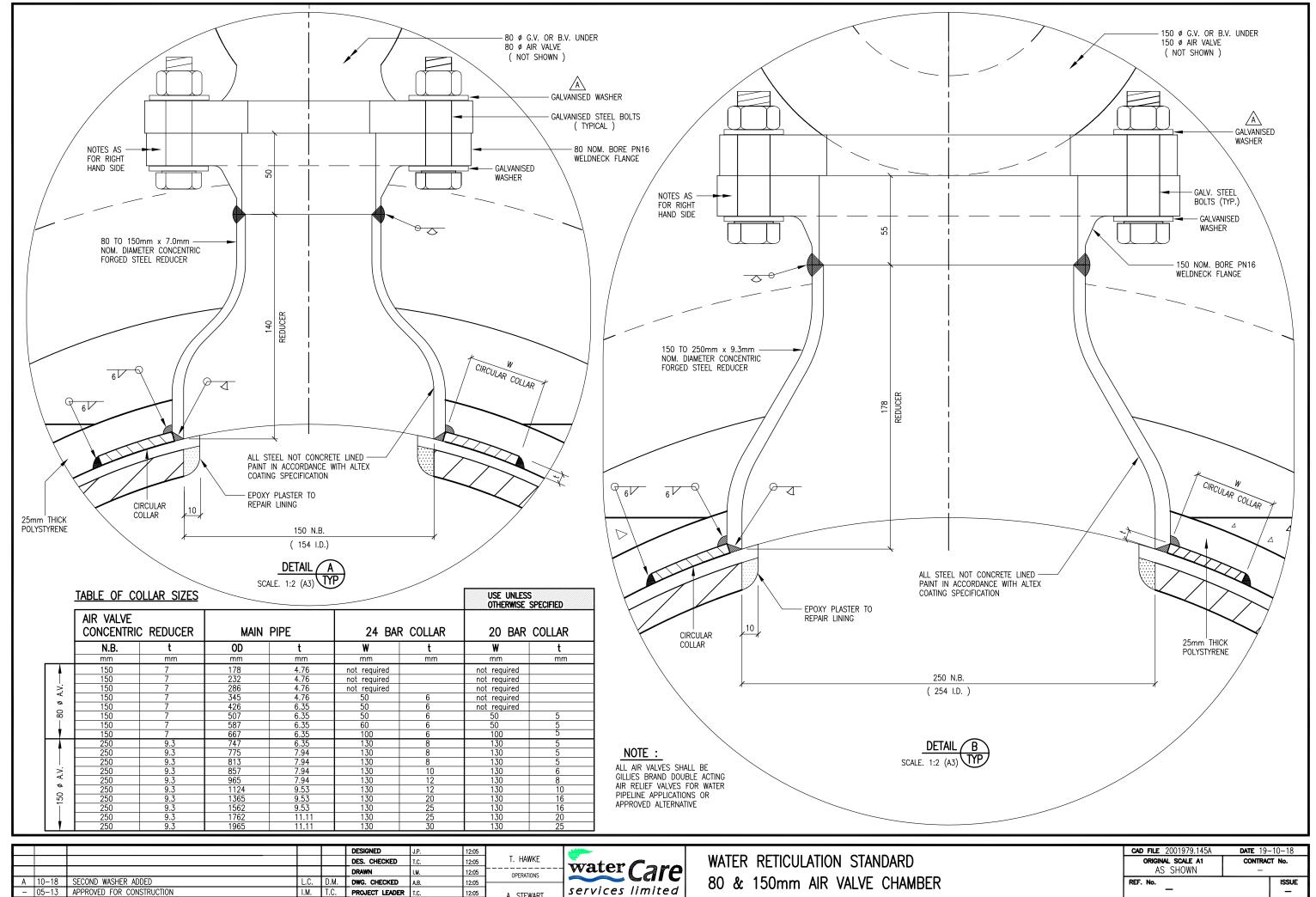


| ISSUE | DATE | AMENDMENT | BY | APPD. | | | | INFRASTRUCTURE | used without approval. Copyright reserved. |
|-------|-------|-------------------------------------------------------|------|-------|-----------------|---------------|-------|----------------|----------------------------------------------------------------------------------------|
| - | 05:13 | CONSTRUCTION ISSUE - FOR 1070mm N.B. PIPE | L.C. | T.C. | INFRAST'R APP'D | | | | concept, remain the exclusive property of Watercare Services Limited and may not be |
| - | 05:13 | APPROVED FOR CONSTRUCTION | I.M. | T.C. | PROJECT LEADER | T.C. | 05:13 | SIGNATORY 2 | COPYRIGHT - This drawing, the design |
| Α | 11:14 | GALV. STEEL COVER & FRAME REPLACES SIKA COVER & FRAME | L.C. | S.D. | DWG. CHECKED | I.M. | 05:13 | | Watercare |
| В | 09:18 | MATERIAL SUPPLY REFERENCE REMOVED | L.C. | D.M. | DRAWN | L.C. | 05:13 | OPFRATIONS | Motorooro |
| | | | | | DES. CHECKED | C.B. (BECA) | 05:13 | SIGNATORY 1 | |
| | | | | | DESIGNED | T.C. | 05:13 | l | |

WATER RETICULATION STANDARD

150mm DIA. AIR VALVE CHAMBER — DOUBLE ACCESS
FOR PIPES 700 DIA. TO 1070 DIA. — LID AND UPSTAND REINFORCING DETAILS

| CAD | FILE 2001979.144B | DATE 27-09-1 | 8 |
|-------|---------------------------|---------------------|----|
| | PRIGINAL SCALE A3 1:25 | CONTRACT No. | |
| REF N | 1120 | I ISSU | JE |
| DWG N | 2001979 |) .144 E | } |



| AMENDMENT | BY | APPD. | | BY | DATE | INFRASTRUCTURE | exclusive property of Watercare Services Limited and m be used without approval. Copyright reserved. |
|---------------------------------------------|------|-------|-----------------|------|-------|----------------|---------------------------------------------------------------------------------------------------------|
| PRELIMINARY — TABLE OF COLLAR SIZES AMENDED | L.C. | T.C. | INFRAST'R APP'D | A.S. | 12:05 | | COPYRIGHT - This drawing, the design concept, remo |
| APPROVED FOR CONSTRUCTION | I.M. | T.C. | PROJECT LEADER | T.C. | 12:05 | A. STEWART | services limite |
| SECOND WASHER ADDED | L.C. | D.M. | DWG. CHECKED | A.B. | 12:05 | | |
| | | | DRAWN | I.M. | 12:05 | OPERATIONS | water Car |
| | | | DES. CHECKED | T.C. | 12:05 | T. HAWKE | xxxoton Co |
| | | | DESIGNED | J.P. | 12:05 | | |

ISSUE DATE

80 & 150mm AIR VALVE CHAMBER AIR VALVE REDUCER DETAILS

| CAD FILE 20019/9.145A | DATE 19-10-18 |
|-------------------------------|----------------------|
| ORIGINAL SCALE A1 AS SHOWN | CONTRACT No. |
| REF. No | ISSUE — |
| DWG. No. 2001979 | 9 .145 A |